



Timely Accurate Diagonostics for a TB-Free Africa

TB Diagnostic Network Assessments

SRL-Uganda Experience

Presentation Outline

- SRL Network
- Mandate of SRL-Uganda
- Enablers and Barriers for TB DNA
- Uganda TB DNA experience





SRL Network

Established in 1994

 Provide technical resource for laboratory scale-up and capacity development

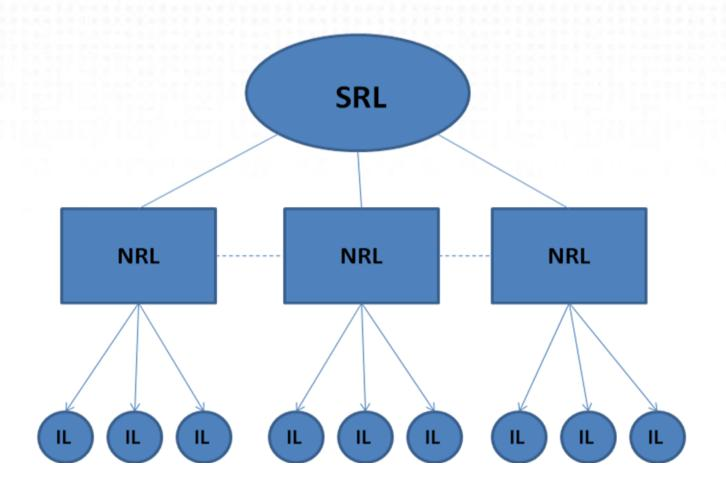
Composed of 32 SRL and 2
Candidate SRL (Africa)







Implementation approach







Mandate of SRL-UGANDA

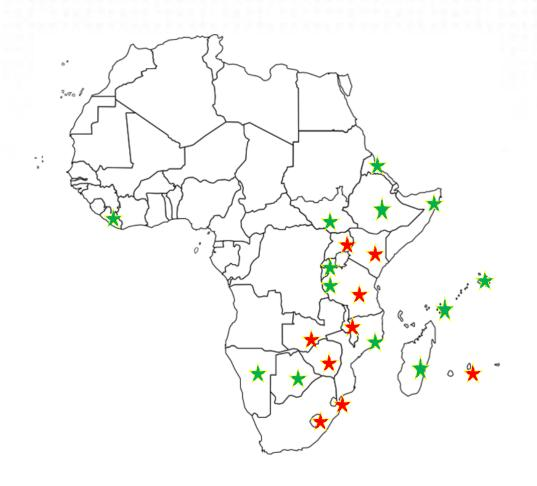
- Assist NRLs and (NTPs) implement WHO policy guidance on TB diagnostics
- Provide standardized external quality assessments
- Facilitate sharing of standardized technical reports
- Co-ordinate comparative evaluations of diagnostic tests
- Advocate with NTPs to help ensure capacities for the diagnosis and treatment of TB and drug resistant TB are aligned.
- Oversee the pathway for the development and implementation of standardized protocols
- Support reviews and assessments of the TB diagnostic networks



SRL-Uganda supported countries

ECSA Member States

- Kenya
- Lesotho
- Malawi
- Mauritius
- Swaziland
- Tanzania
- Uganda
- Zambia
- Zimbabwe



Other Countries

- Burundi
- Botswana
- Eritrea
- Mozambique
- Namibia
- Rwanda
- **■Liberia**
- South Sudan
- Seychelles
- Somalia
- **■**Ethiopia
- Madagascar
- **■**Comoros



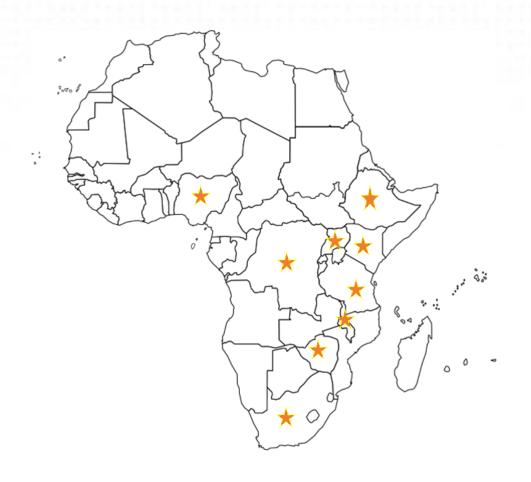
TB DNA coverage

SRL-Uganda has supported TB DNA in 12 Countries

AFRICA (10)

- DRC
- Ethiopia
- India
- Kenya
- Malawi
- Nigeria
- South Africa
- Tanzania





OTHERS COUNTRIES (2)

- Cambodia
- India



ENABLERS FOR SRL TO SUPPORT TB DNA





A Decade of support to low and middle income countries



Positioned to support implementation of resulting recommendations through:

- Advocacy and resource mobilization
- Policy development and strategic planning
- Capacity building



Established strategic partnerships







Experienced Personnel with skill-mix to match the DNA agenda - winners





THE REPUBLIC OF UGANDA MINISTRY OF HEALTH









Barrier to conducting the TB DNA



Way forward-Regional contexts

1. Support TB DNA to remaining countries

2. Review countries progress toward attaining recommendations

3. Advocate for funding to address the recommendations



Country interventions









Timely Accurate Diagonostics for a TB-Free Africa

Uganda Experience in TB Diagnostic Network Assessment

TB DNA was conducted in Aug 2019

FIVE KEY INTERVENTIONS PROPOSED

- 1. Accelerate implementation of the 2019 TB diagnostic algorithms and monitor progress
- 2. Simplify, refocus and reinvigorate supportive supervision
- 3. Expand the accessibility and promptness of Xpert MTB/RIF Ultra testing
- 4. Strengthen data collection and analysis to measure the effect of interventions
- Develop end-to-end integrated interoperable connected systems and deploy electronic data systems across all diagnostic and laboratory levels



Progress thus far

NTP/NTRL developed a strategic plan aligned to each intervention:

- The country developed and deployed LabXpert connectivity solution to all mWRD platforms
- Streamlined monitoring and evaluation systems at the NTLP
- Intensified district trainings to conduct ACF
- Increased mWRDs coverage and access from <u>263</u> to 320 GeneXpert machines, 40 Truenat and 16 TB LAMP.
 - Implementing multi-disease testing using GeneXpert
- Piloted Clinical Laboratory Interface to;
 - Improve Linkage to testing
 - Improve Linkage to treatment
 - Improve treatment outcomes





Outcome of DNA to Uganda TB program

- Increase in treatment coverage from 75% in 2019 to 105% in 2022
- Increased access to WRDs among notified cases from 49% in 2019 to 70% in 2022
- Increase in bacteriological confirmation from 50% in 2019 to 64% in 2022
- Increase of bacteriologically confirmed TB cases tested for Rifampicin resistance from 45% in 2019 to 74% in 2022
- Increase DR case finding from 37% in 2019 to 54% in 2022



Supranational® Reference Laboratory

Timely Accurate Diagnostics for a TB-Free Africa



- Ameseginalehu!
- Thank you !!
- Asente sana!!
- MERCI!!
 - Obrigado !!

R

'**y**