

Tanzania TB Diagnostic Network Assessment

Implementation overview
Samwel Mulungu

TB Diagnostic Specialist-PATH - Tanzania



Presentation coverage

- □Introduction/Background
- □Overview of TB DNA
- ☐ Methodology for TB DNA
- ☐ Findings
- ☐ Recommendations
- ☐ Lesson learned
- □Next steps
- □ Acknowledgment



TUBERCULOSIS SITUATION IN 2020

UNITED REPUBLIC OF TANZANIA

Population: 59,734,213 Lower middle-income



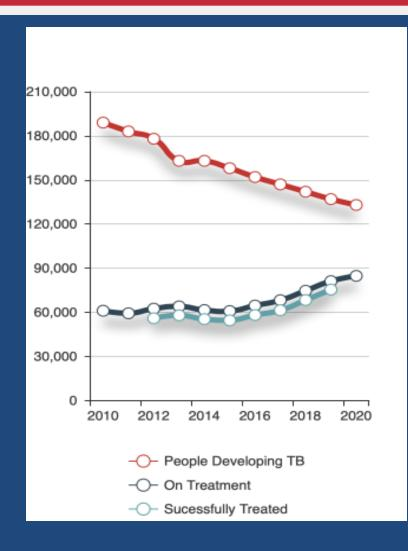
133,000

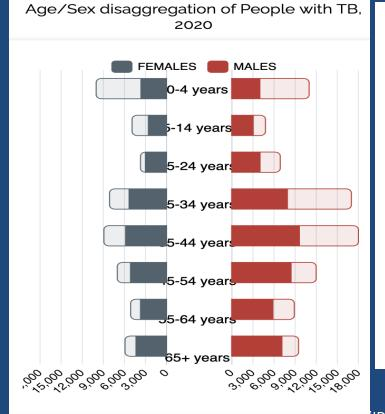


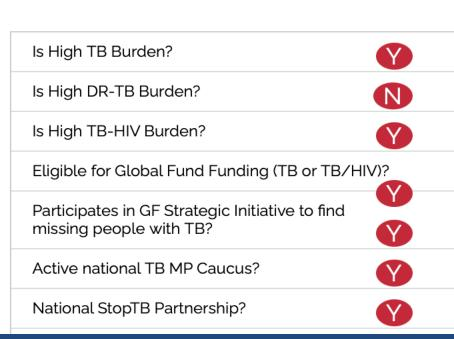
Yes(Y)/No(N)

estimated people who developed TB. Among them **22,000** were Children

TB continues to be a major public health problem in the United Republic of Tanzania. The country is among the 6 high-burden TB countries in the world (WHO 2020).

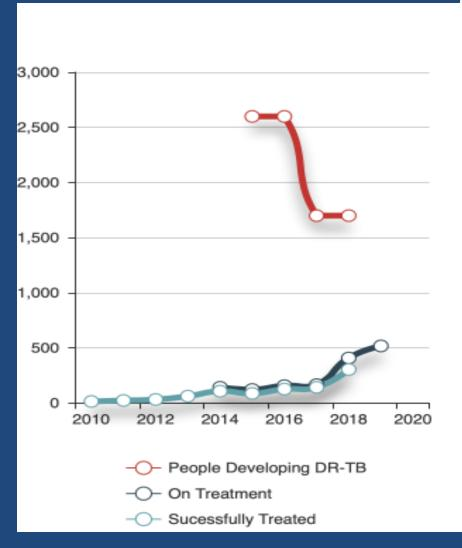






USAID Infectious Disease Detection and Surveillance (IDDS) https://www.stoptb.org/static_pages/TZA_Dashboard.html

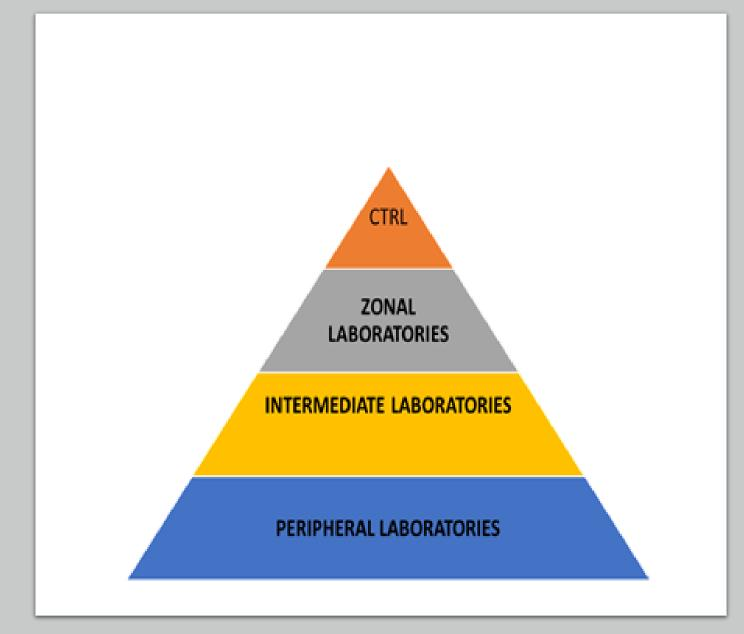
Limited access to diagnostics remains a challenge



- The country has adopted WHO-recommended diagnostics, including AFB smear Microscopy, Xpert Mycobacterium tuberculosis (MTB)/RIF, line probe assay (LPA), and culture.
- The main challenge to attaining universal access to drug susceptibility testing (DST) is the limited access to rapid diagnostic tests using Xpert MTB/RIF and underutilization of available GeneXpert machines

TB diagnostic Network

- TB diagnostic network is essential to diagnose TB accurately and rapidly and to link confirmed TB patients to appropriate and timely treatment.
- □TB laboratory services in Tanzania are managed through the Central TB Reference Laboratory (CTRL) that is under the NTLP of the MOH.



The TB diagnostic cascade















LABORATORY SERVICES

USAID Infectious Disease Detection and Surveillance (IDDS)

End term review of NSPV (2016-2020) NTLP identified some major challenges

Low bacteriological confirmation rate among the notified pulmonary TB cases.

Limited number of TB tests accredited under ISO15189 standards to the CTRL and the zonal laboratories

Meeting biosafety and biosecurity standards (specify gap)

Achieving universal access to WH-recommended TB diagnosis (specify gap)

Receiving timely diagnosis and results feedback due to a fragmented specimen transportation system

Only 23 % of the notified new and relapse TB were tested with rapid diagnostics at diagnosis.

Trends for TB notifications and proportional of Bacteriologically positive among Pulmonary cases

TB notifications trend and proportion of bacteriological confirmation rate 2015-2020





The challenges from the NSP -V performance review necessitated carrying out the TB Assessment.

Overview of Tuberculosis Diagnostic Network Assessment (TB DNA)

Aims at comprehensively evaluating a country's TB diagnostic network to assess the functionality and performance of the national TB diagnostic network from the perspective of the ability to meet the needs of the country's NSP

□Key Objectives:

- Evaluate the diagnostic network, current practices and algorithms
- Identify challenges that prevent the overall diagnostic network from performing efficiently and effectively
- *Propose evidence-based short- and medium-term interventions to improve access, capacity and quality of the TB diagnostic network to increase detection of TB and MDR-TB as outlined in the NSP.

Methodology

- The assessment included consultations with the MOH, NTLP, Central TB Reference Laboratory (CTRL), and other stakeholders involved . A total of 35 TB diagnostic and clinical facilities in 12 geographical regions.
- Regions, districts, and facilities were randomly selected
- The assessment used an assessment tool (TB-Net Tool) that uses semi-quantitative scoring.
- The tool help to identify the stage of various aspects of the diagnostic network to describe current capabilities and identify key areas for improvement.



The assessment tool – Capacities and components

1. Poli	tical, legal, regulatory and financial framework		6. Equipment and supplies			
	Legislation and policies National TB Policy and plans		Supply chain management			
Components	Governance	Components	Equipment management			
	Financing and budget					
2. Struc	cture and organization of the diagnostic network		7. Workforce			
	Diagnostic network		Education and training			
Components	Coordination and management	Components	Staffing			
	Programmatic and operational research	Components	Human resources development strategies and plans			
	3. Coverage		Competency-based job descriptions			
Components	Diagnostic network coverage Sample referral system		8. Diagnostic data management			
Components	Linkages		Data collection Forms			
	Emergency preparedness	Components	Reporting			
	4. Diagnostic algorithm		Diagnostics connectivity and remote monitoring Data analysis and sharing Surveillance and Epidemiology			
	Algorithms					
Components	Detection of TB		Security and confidentiality of information			
	Detection of DR-TB 5. Biosafety		9. Quality of the diagnostic network			
	Facilities		Documents and document control			
Components	Biosafety and biosecurity manual	Components	Quality Assurance Quality management System			
	Biosafety systems Specimen Storage	-				
	Waste Management		Certification and Accreditation			

Methodology...

The assessment team reviewed the self-assessed staging conducted by the program, visited various facilities, and consulted numerous stakeholders to assess the functionality and performance of the national TB diagnostic network from the perspective of its ability to meet the needs of the country's NSP.



The entire assessment process...



data collection and analysis

(August to September 2019)



of the TB diagnostic network core capacities by the country using the TB-Net Tool (May 2021)

Self-



Review of self-assessment

by team and incountry
verification by a
team laboratory
experts during site
visits and other
stakeholder
meetings while in
country (June and
July 2021)



Review of overall findings

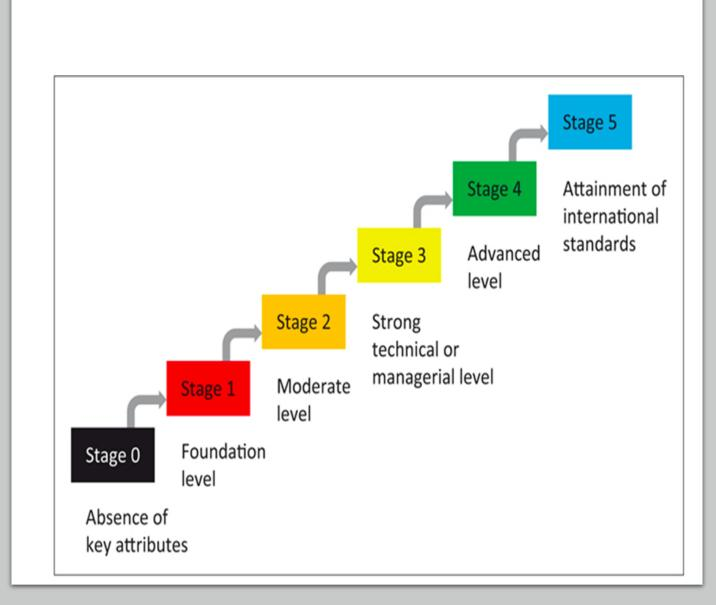
data gathered from parts 1–3 and development of recommendations and priority interventions (August 2021------)

The assessment team reviewed the self-assessed staging conducted by the program, visited various facilities, and consulted numerous stakeholders to assess the functionality and performance of the national TB diagnostic network from the perspective of its ability to meet the needs of the country's NSP

USAID Infectious Disease Detection and Surveillance (IDDS)

TB DNA General findings

- The findings were based on the 10 core capacities, in each core capacity there were capabilities with stages from 0 to 5.
- □Semi-quantitative scoring procedures were used to identify **capability stages** for each component and identify areas for improvement.

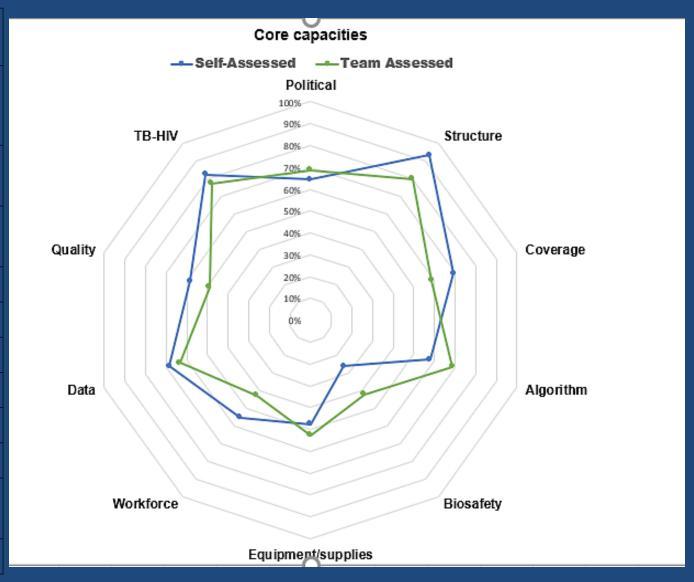


Scoring

Core Diagnostic Network Capacities	Component	Capacity	0	1	2	3	4	5						
The score reported below is for each component within a core capacity.	Assigned	Average												
Average percentage scores for each core capacity are provided on worksheet 11.	Stage (0-5)	score (%)												
1. Political, legal, regulatory and financial framework		0%												
Legislation and policies			Core capacities											
National TB policies and plan														
Governance								Р	olitica	al				
Financing and budgets										и				
2. Structure and organization of the diagnostic network		0%							90%					
Diagnostic network						TB	-HIV		80%		Struc	cture		
Coordination and management									70%					
Programmatic and operational research									60%					
3. Coverage		0%							50%	_//				
Diagnostic network coverage					0	_l: <u>_</u> /	////		40%	///		Carra		
Sample referral system			Quality 30% Coverage											
Linkages														
Emergency preparedness														
4. Diagnostic algorithm		0%	Doto Magazithas											
Algorithms														
Detection of TB														
Detection of drug resistant TB			Data \\\\\ Algorithm					1						
5. Biosafety		0%												
Facilities														
Biosafety and biosecurity manual							\ \				/ /			
Biosafety systems					1/	Vorkf	orce				Biosa	afety		
Waste management					V	VUIKI	OI CE				וטטוט	arety		
6. Equipment and Supplies		0%												
Supply chain management			Equipment/su											
Equipment management								-441	١١٠٠١٦	,	•			
7. Workforce		0%												

Summary of self and team assessment scores

	Capability Percentage				
Core Capacity	Self-assessed	Team- assessed			
I. Political, legal, regulatory, and financial framework	64%	64%			
2. Structure and organization of the diagnostic network	93%	80%			
3. Coverage	69%	59%			
4. Diagnostic algorithm	58%	69%			
5. Biosafety	26%	42%			
6. Equipment and supplies	48%	53%			
7. Workforce	55%	45%			
8. Diagnostic data management	58%	72%			
9. Quality of the diagnostic network	58%	51%			
I0.TB-HIV	83%	79%			



Summary ...

Core Diagnostic Network Capacities	Component		Capacity		0	1	2	3	4	5
The score reported below is for each component within a core capacity. Average percentage scores for each core capacity are provided on worksheet 11.	Assigned Stage (0-5) Average score (%)									
	SELF	TEAM	SELF	TEAM						
1. Political, legal, regulatory and financial framework			64%	64%						
Legislation and policies	4	3								
National TB policies and plan	1	2								
Governance	5	4								
Financing and budgets	2	2								
2. Structure and organization of the diagnostic network			93%	80%						
Diagnostic network	3	3								
Coordination and management	5	3								
Programmatic and operational research	5	3								
3. Coverage			69%	59%						
Diagnostic network coverage	2	2								
Sample referral system	2	2								
Linkages	4	3								
Emergency preparedness	0	1								
4. Diagnostic algorithm			58%	69%						
Algorithms	1	2								
Detection of TB	1	1								

General findings...

Strengths

An organized and structured TB diagnostic network is in place with clearly defined tiers with specific roles and responsibilities and led by a strong CTRL, which performs essential clinical and public health functions.

□Collaboration between the HIV and TB programs is working very well and leading to excellent linkage to testing and care for patients. The detection of TB among people living with HIV could be improved by widespread use of the lateral flow lipoarabinomannan test.

Some key Gaps & Recommendations

Gaps	Recommendations	Responsible
Available policies and guidelines are not fully implemented at all levels of the diagnostic network.	Enforce dissemination and implementation of policies and guidelines at all levels of the network	The MOH, NTLP, and the CTRL
A national TB biosafety manual is not available, Biosafety cabinets at regional and local levels were out of repair or not recently certified. Biosafety officers at local facilities reported having minimal training.	should accelerate development and dissemination of a national TB biosafety manual and provide training for all biosafety officers throughout the network. A program should be conducting an annual screening of health care workers for signs and symptoms of TB.	The MOH, NTLP, and the CTRL
Many facilities did not have a program for routine screening (at least yearly) of workers for signs and symptoms of TB		

Gaps & Recommendations....

Gaps	Recommendations	Responsible
Diagnosis of pediatric TB was challenging in many settings because there was a lack of capacity for, and training in, collecting specimens from children	Mobilize resources to train and equip facilities to collect good specimens from children	The CTRL and the NTLP
There are different practices in handling specimen referral from one place to the other	Enforce implementation of integrated specimen referral system though out the diagnostic network	The CTRL and the NTLP

USAID Infectious Disease Detection and Surveillance (IDDS)

Gaps & Recommendations...

Most laboratories reported having an adequate number of staff; however, there is **no national staffing plan** supported by workforce projections.

Many facilities reported a lack of refresher training for staff and that there was not a system in place to assess and document the competency of staff.

Ensure availability of well-trained, competent laboratory workers. Priority actions should include developing a national staffing plan for TB laboratories supported by workforce projections and developing a comprehensive program to provide refresher training to all laboratory workers and to assess and document staff competency.

The NTLP and the CTRL

Data from KPI at facility level are not routinely reviewed.	 Build capacity to staff on data review and analysis Rolling out use of electronic information management system. 	CTRL and NTLP
There was a lack of dedicated staff for data management, as well as a lack of training on data management for laboratory staff		
Stockouts of Laboratory regents as well as triple packaging materials.	Formalize reporting of stockouts and expiration and initiate corrective actions to identify the root cause of the challenges and determine whether they are regional.	
Routinely verification to ensure the quality of reagents.	and determine whether they are regional or systemic. Need for proper forecasting and quantification	

Lessons learned

- Country led coordination and ownership plays a key role in successful implementation of TB DNA
- □Once capacitated, staff can provide cooperation to perform the assessment virtually for some of the components.
 - There were unprecedented delays of process implementation due to COVID-19 pandemic
- □ Contract and deploy local consultants

☐ Use of electronic tool

Next Steps

- □Carry out a dissemination meeting with MoH, NTLP, CTRL, WHO, CDC, USAID and other stakeholders.
- MOH, the NTLP, and the CTRL to lead and coordinate efforts among all stakeholders, including technical partners and donors.
- □ Routine follow up of the action items developed from the recommendations.
- The recommended key interventions and priority actions described in this report will assist Tanzania to reach its TB diagnostic goals with the ultimate goal to eliminating TB.

Acknowledgement

- Tanzania's Ministry of Health; the National Tuberculosis and Leprosy Program; the Central Tuberculosis Reference Laboratory; and the President's Office, Regional Administration and Local Government.
- Implementing partners and donors that provided critical input throughout the assessment, especially World Health Organization-Tanzania.
- PATH Tanzania through USAID Infectious Diseases Detection and Surveillance project for their technical and financial support.







