

Analysis. Answers. Action.

www.aphl.org

## Laboratory Information Considerations for Supporting COVID-19 Response and Beyond

Reshma Kakkar, Informatics Manager, APHL

Rufus Nyaga, Kenya Informatics Technical Manager, APHL

Dr. Sofia Viegas, Director, Public Health Laboratories, INS, Mozambique August 6, 2020

### Who is APHL?

- A non-profit, non-governmental US based organization with a global perspective
- Over 800 members from public health, environmental and agricultural laboratories, federal agencies and academic institutions
- Supports government laboratories that conduct testing of public health significance
- Advocates at the national level to shape public health policy
- Provides training, model practices and technical assistance domestically and internationally



### Learning Objectives

Upon completion of this webinar participants will be able to:

- Describe strategies used to support the data management needs of laboratories for COVID-19 testing
- Learn about common challenges faced and lessons learned and implemented in 2 countries
- Describe actions needed to support management of COVID-19 and other immediately notifiable diseases





## CHALLENGES ENCOUNTERED

Turnaround Time Data Quality Reporting Data Sharing

## **Strategies for Laboratory Data Management**

### LIMS EXPANSION

Enhancing LIMS to add COVID-19 testing and reporting

### **DATA EXCHANGE**

Linking laboratory analyzers used for COVID-19 testing with LIMS and sharing data between systems

### CENTRALIZED LABORATORY DATA REPOSITORY

Submitting laboratory data from multiple data sources to a central repository

### ELECTRONIC SAMPLE REFERRAL

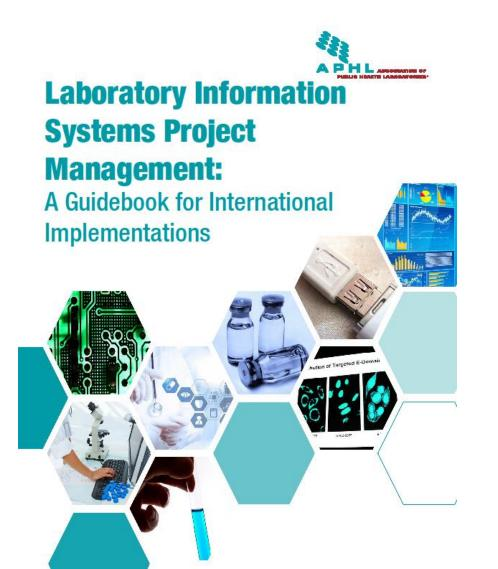
Capturing laboratory data electronically at points of sample collection and submitting to LIMS at testing laboratory; <u>results returned similarly</u>

## LIMS: OVERVIEW, BENEFITS, FUNCTIONS AND ROLE IN PUBLIC HEALTH



### **APHL LIMS Guidebook**

https://www.aphl.org/aboutAPHL/publications/Documents/GH-2019May-LIS-Guidebook-web.pdf



- To share
  - Best practices development
  - Lessons learned
  - Successes achieved
- We have been doing this for a while
  - Over two decades with multiple experts, staff, various MOH

### What is a LIMS?

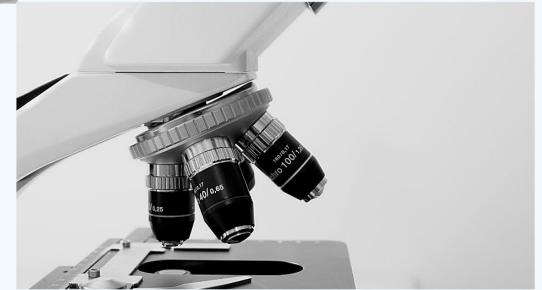


#### LIMS GETS DATA OUT

Reports test results for patient care Reports data to administration, MOH, national and international agencies

### LIMS SUPPORTS WORKFLOWS

Tracks laboratory information during testing Collects, stores, archives and analyzes laboratory data



## **DEMAND FOR LIMS**







Technological advances resulting in higher specimen volumes and greater demand and reliance on laboratory data

Inefficiencies from paper based record keeping and results reporting Tremendous growth for LIMS adoption

### Role of a LIMS



standards

Time



errors

outcomes

and public

health

### **Core Functions of a LIMS**

#### **DATA FOLLOWS THE SPECIMEN**



#### PRE ANALYTICAL

Specimen management and tracking Patient management Physician management Testing management Test Orders Referral system



#### ANALYTICAL

Electronic transfer of data Test queue Test performed Test result/QC data from instrument to LIMS Test results verified and released



#### POST ANALYTICAL

Reports management Types of reports Report distribution Long term result storage Data Exchange with other system Billing

#### SECURE DATA EXCHANGE WITH OTHER INFORMATION SYSTEMS

### To be impactful

Data needs to get into the right hands quickly Data must be provided to multiple stakeholders across clinical and public health

Data must be accurate and consistent Informatics solutions to evolve to meet new data sharing demands of laboratory and surveillance

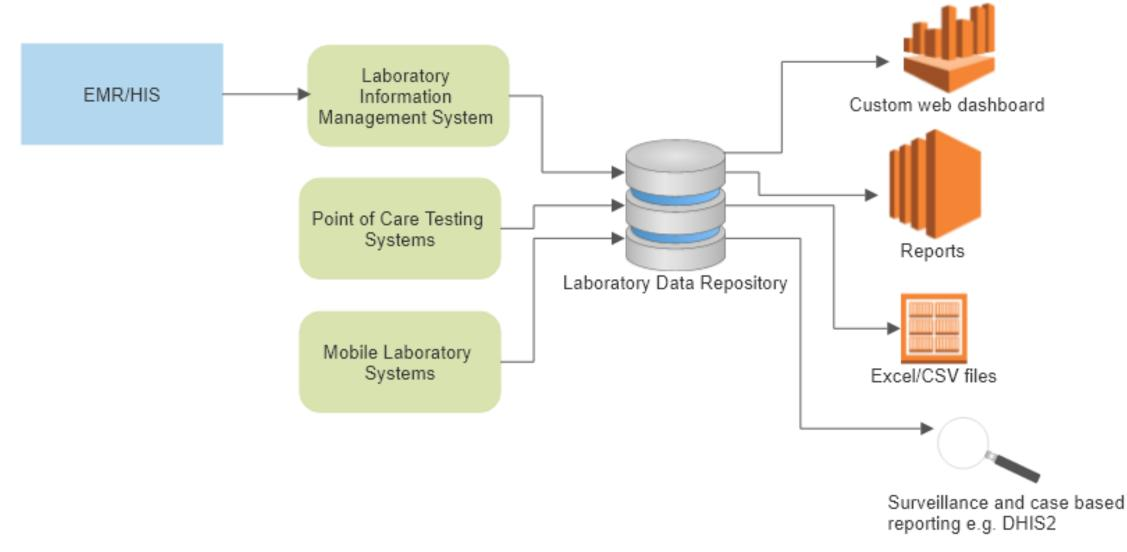
## **CENTRALIZED LABORATORY DATA REPOSITORY**



Analysis. Answers. Action.

### **Centralized Laboratory Data Repository**

• A single storage location for all data



### **DATA EXCHANGE**



Analysis. Answers. Action.



## **DATA EXCHANGE**

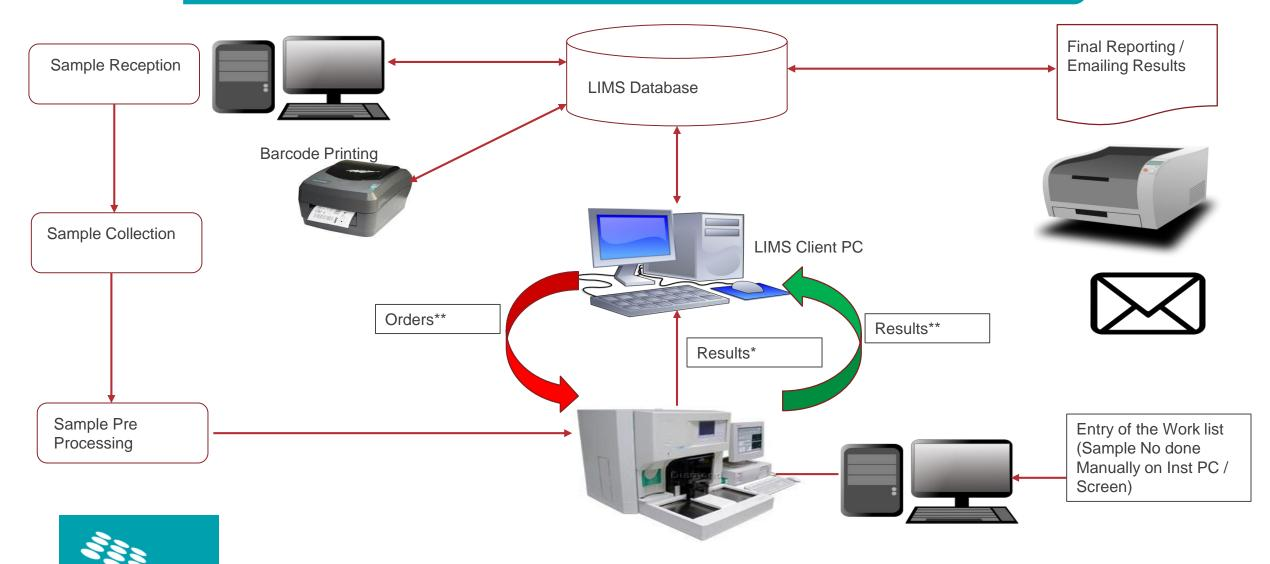
### INSTRUMENT INTERFACING SYSTEM INTEGRATION

### **Instrument Interfacing**

- Capture of COVID-19 test results from PCR analyzers and sharing of these data with <u>LIMS</u> and <u>repository</u>
- Capture of COVID-19 test results from Point of Care/Rapid Diagnostic instruments and sharing of data with <u>repository</u>



### LIMS Instrument Interfacing



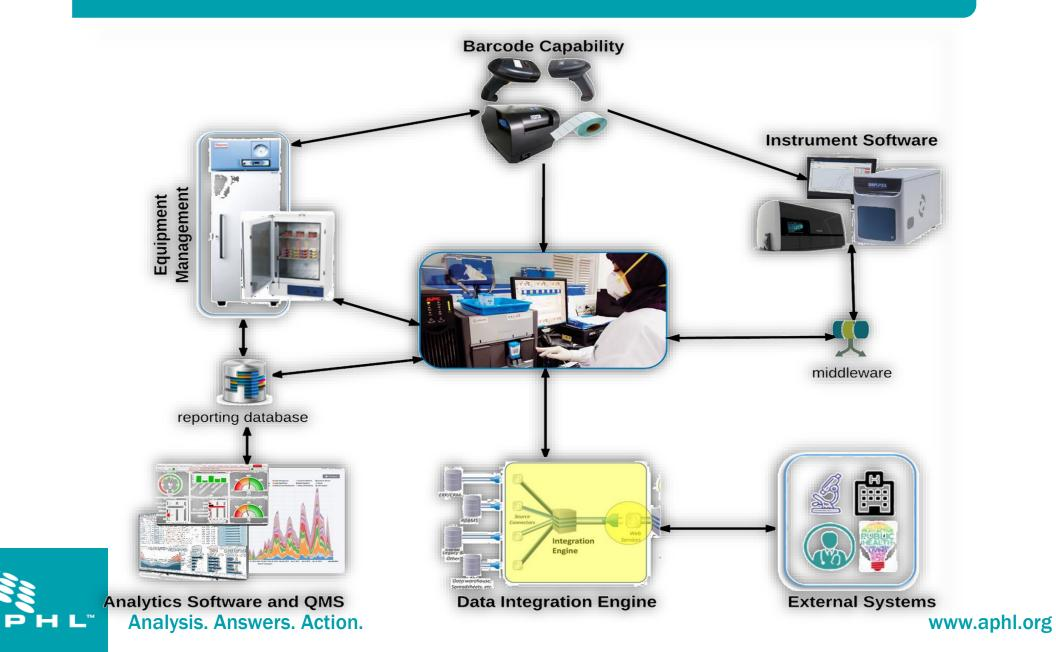
NB: Bi-Directional Instrument do not require manual Work list entry

Analysis. Answers. Action.

- ∟™

А

### Integration with External Systems



Α

## **ELECTRONIC SAMPLE REFERRAL**




Analysis. Answers. Action.

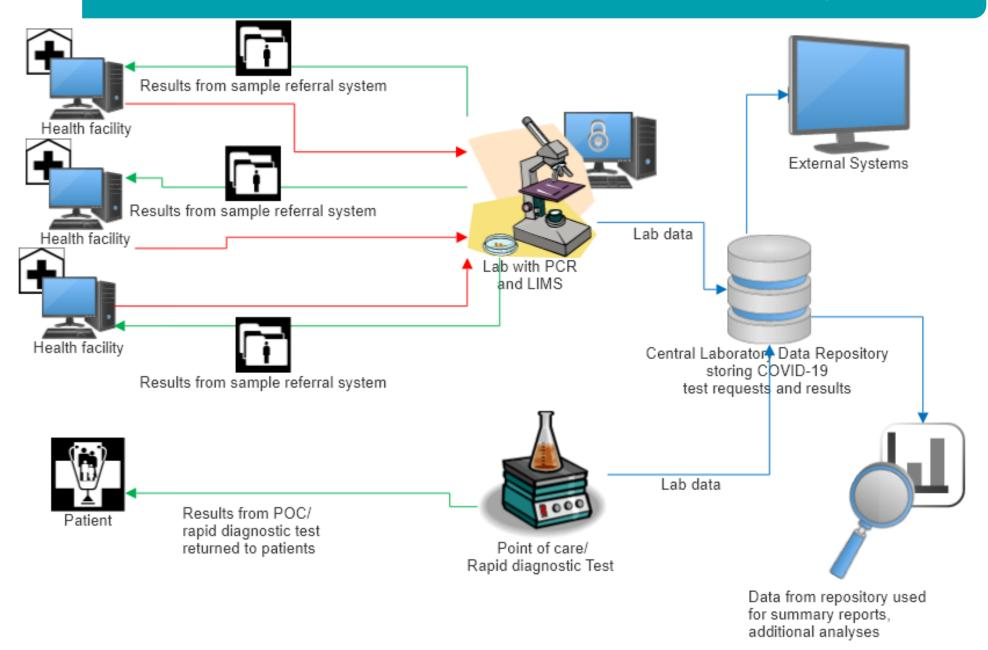
## GOAL OF ELECTRONIC SAMPLE REFERRAL

Enable patient data and test request information to be transferred electronically from a health facility to a LIMS in a designated testing laboratory

Enable results from the LIMS in the testing laboratory to be returned electronically to health facilities



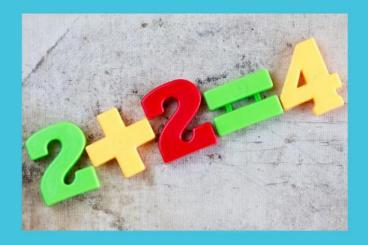
### **COVID-19 Sample Referral and Testing**



### **Lessons learned from Electronic Sample Referral**

#### DO

Define critical data elements Build in data quality checks Harmonize specimen identifiers Use standard health facility codes Establish help desk for resolving requests



#### AVOID

Build stand-alone systems Distribute the system without planning for designated collection sites to use it e.g. High volume facilities, hubs

# **Country Experiences**

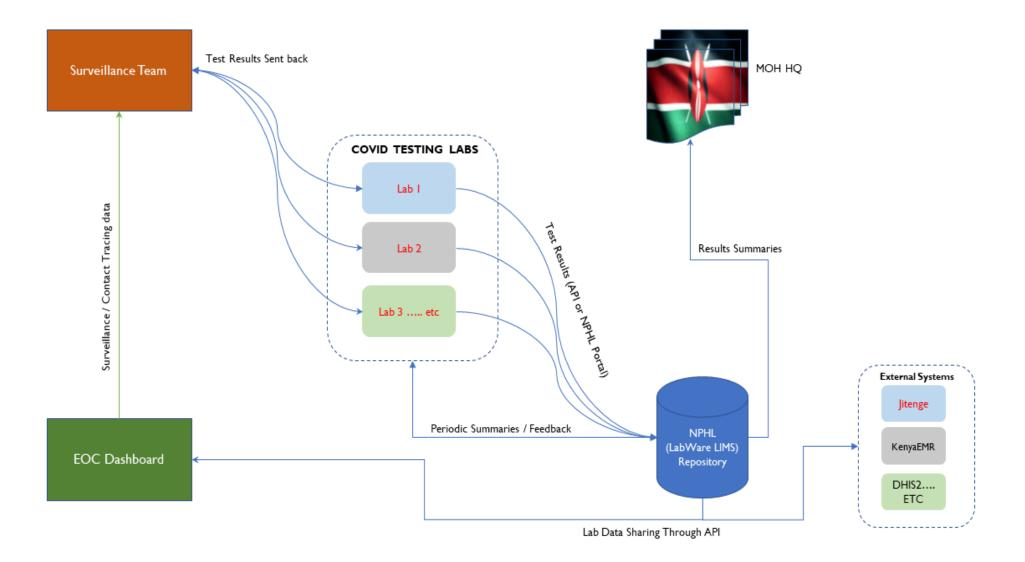


## **KENYA EXPERIENCE**

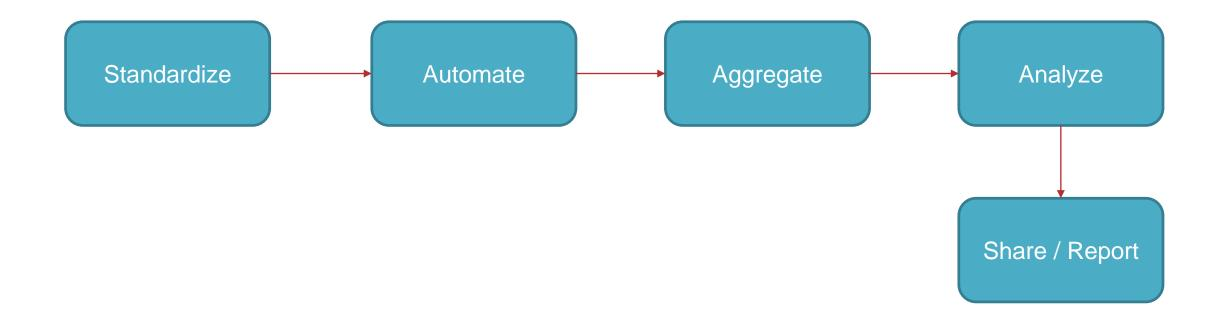


Analysis. Answers. Action.

#### COVID-19 LABORATORY DATA FLOW



## **COVID-19 Repository Design Summary**





### 2. Data Repository at NPHL

Analysis. Answers. Action.

Integration Tools

- Standardized Excel data collection tool

- API for system integration with external systems.

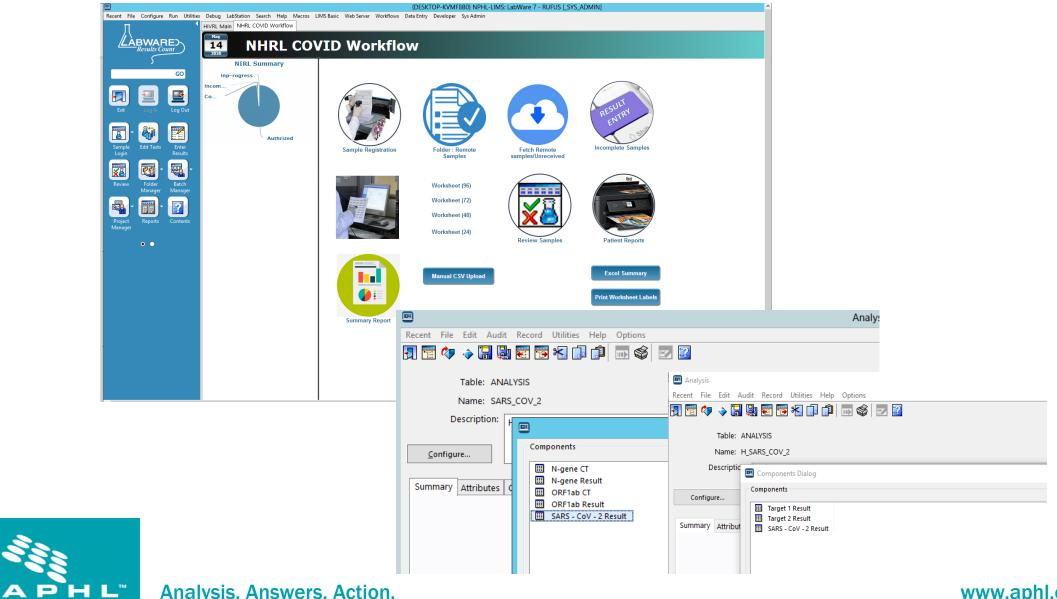
	C D		9 RESULTS SUBMI				К		M		0
ESTING CASE ID	TYPE OF CASE SAMPLE (INITIAL/REPEAT) NUMBER	NAME	ID/PASSPORT NUMBER AGE	AGE UNIT (DAYS/M ONTHS/Y EARS)	GENDER (M/F)	PHONE NUMBE	ER OCCUPATION	I NATIONALIT	COUNTY OF RESIDENCE	SUB COUNTY OF VI RESIDENCE RI	LAGE/ESTATE OF W
						÷	$\rightarrow$ G	<b>企</b> ())	Not secure	covid1.nphl.go.k	e
						Rc	public of Kenya				
										nal Pu	
						Mir	ništry of Healt Home	1			
						C		D-19	Case S	Submis	sion A





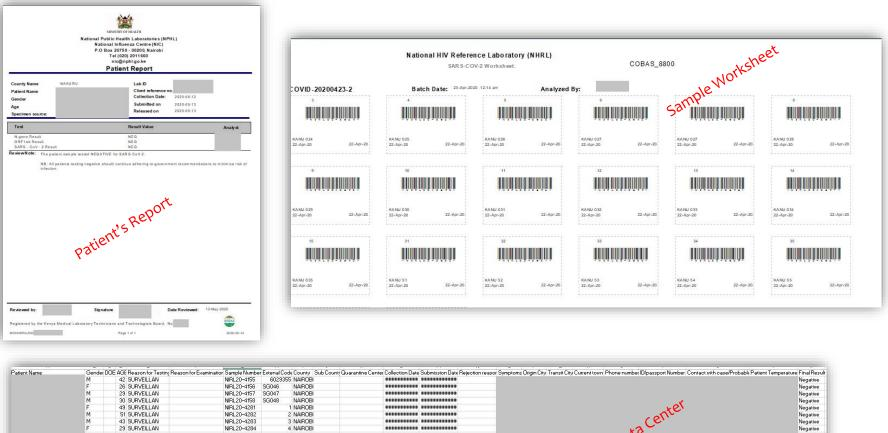
FIRST\_FOLLOW\_UP\_RESULT

### **LIMS Configuration at NPHL**



Analysis. Answers. Action.

#### **COVID-19 System Outputs**



 M 42 SURVEILLAN	NIRL20-4155 6029355 NAIROBI	************	Negative
F 26 SURVEILLAN	NIRL20-4156 SG046 NAIROBI	**************	Negative
M 29 SURVEILLAN	NIRL20-4157 SG047 NAIROBI	*********** *********	Negative
M 30 SURVEILLAN	NIRL20-4158 SG048 NAIROBI	***************************************	Negative
F 49 SURVEILLAN	NIRL20-4281 1 NAIROBI	***************************************	port to Data center Negatie Negatie Port to Data center Negatie Negatie Negatie Negatie Negatie Negatie Negatie Negatie Negatie Negatie Negatie Negatie Negatie Negatie Negatie Negatie Negatie Negatie Negatie
M 51 SURVEILLAN	NIRL20-4282 2 NAIROBI	***************************************	Negative
M 43 SURVEILLAN	NIRL20-4283 3 NAIROBI	********************************	Negative
F 29 SURVEILLAN	NIRL20-4284 4 NAIROBI	***************************************	Negative
F 36 SURVEILLAN	NIRL20-4285 5 NAIROBI	************	Negative
F 44 SURVEILLAN	NIRL20-4286 6 NAIROBI	************	Negative
F 21 SURVEILLAN	NIRL20-4287 7 NAIROBI	*************	Negative Negative
F 42 SURVEILLAN	NIRL20-4288 8 NAIROBI	*************	Negative
M 53 SURVEILLAN	NIRL20-4289 9 NAIROBI	************	Negative
F 36 SURVEILLAN	NIRL20-4290 10 NAIROBI	***************************************	Negative
M 36 SURVEILLAN	NIRL20-4291 11 NAIROBI		Negative
F 27 SURVEILLAN	NIRL20-4292 12 NAIROBI		Negative
F 33 SURVEILLAN	NIRL20-4293 13 NAIROBI		Negative
M 30 SURVEILLAN	NIRL20-4294 14 NAIROBI		Negative
F 29 SURVEILLAN	NIRL20-4295 15 NAIROBI	***************************************	Negative
M 29 SURVEILLAN	NIRL20-4296 16 NAIROBI	***************************************	Negative
M 47 SURVEILLAN	NIRL20-4297 17 NAIROBI	************ **********	Negative
M 38 SURVEILLAN	NIRL20-4298 18 NAIROBI	*************	Negative



## **Lessons Learnt from the Kenya Experience**

- Collaboration.
- Enable Systems to "talk" aka system Integration
- Capacity building Let the MOH team drive!
- Simplicity always wins.



## **MOZAMBIQUE EXPERIENCE**



Analysis. Answers. Action.

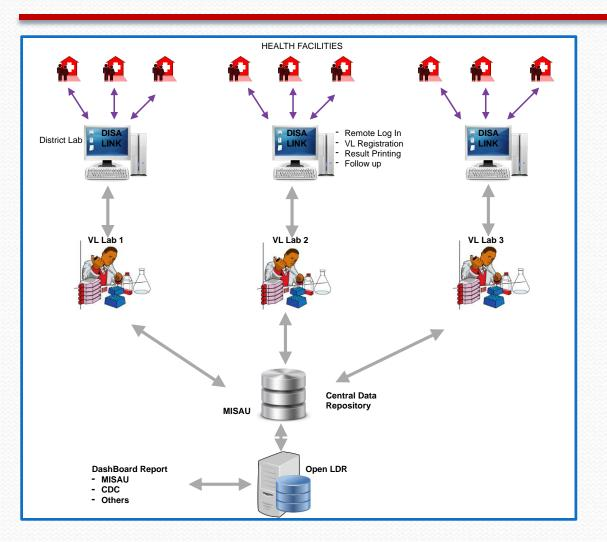
## MOZAMBIQUE EXPERIENCE IMPLEMENTING LABORATORY INFORMATION SYSTEM TO SUPPORT COVID-19 RESPONSE

06.08.2020

SOFIA VIEGAS, DIRECTOR OF PUBLIC HEALTH LABORATORIES



## **Structure of the Mozambique LIMS**



Mozambique repurposed a structure previously established through PEPFAR

- 15 Labs with LIS
- 180 sites with electronic sample referral
- Over 1250 health facilities participating in sample referral



## **Mozambique Solutions for COVID-19**

### Updated the LIMS to include COVID testing

- 1. Barcoded samples (tracking)
- 2. Equipment interface (result interpretation)
- 3. Improved workflow (improved TAT)

## Laboratory Data Repository

- 1. Central reporting system (press conference)
- 2. Data management and analysis

## Sample referral

- 1. Set up electronic COVID test order system
- 2. Real time result reporting



## **Mozambique Solutions for COVID-19 testing**

### Reporting

- Daily email alerts with individual patient result to surveillance team (Automated)
- 2. Summary report to Health authorities on daily basis
- 3. Patient results returned through electronic sample referral

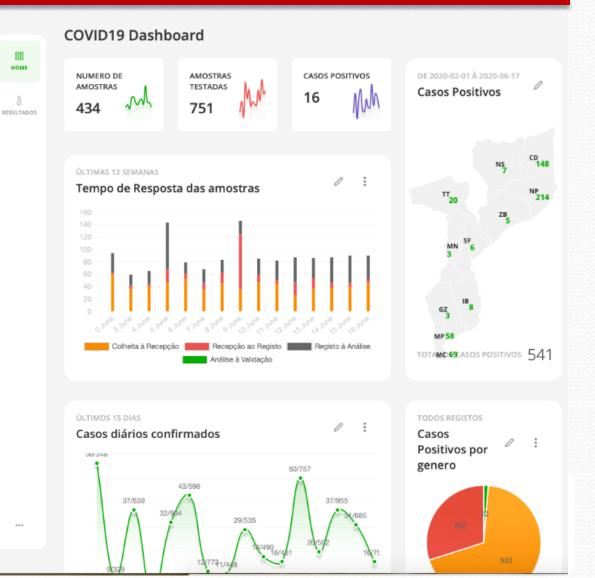




## **Mozambique Solutions for COVID-19 testing**

### Dashboard (under improvement)

- 1. Real time interactive COVID dashboard- Only lab data.
- 2. Several indicators.



## **Advantages to COVID-19 data management**

- Results available in real time for action;
- Reduction of TAT;
- Allows the provinces to manage their own samples;
- Reduces registration time in the testing lab;
- Daily reports allow provincial authorities to follow provincial data before the press conference;
- Daily reports support the preparation of data for the press conference, daily bulletin and other reports;
- Daily reports supports the monitoring of TAT;
- Allows continuous improvement.



## Challenges

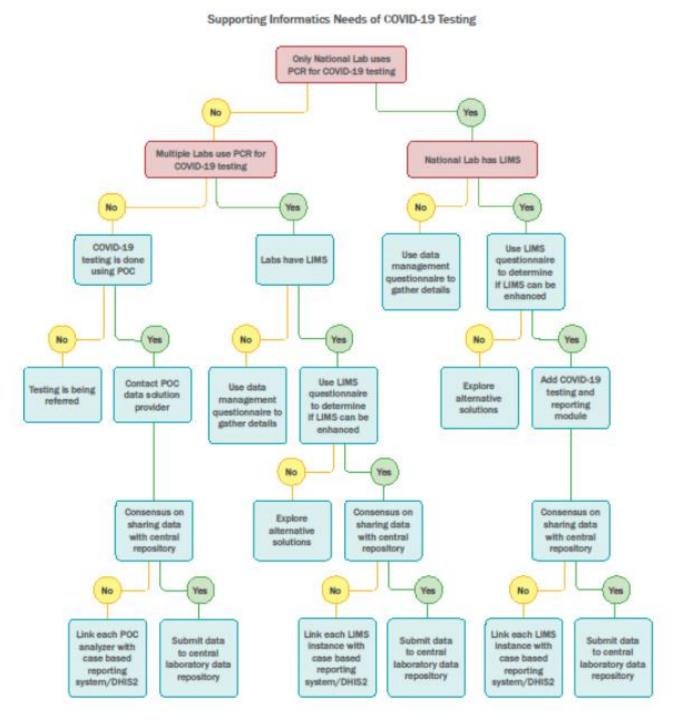
- Internet connection;
- Registration some times is slow;
- Complete registration of all data is a challenge;
- Changing reagents, there is a setup interface;
- IT staff dedicated is essential;



### **NEXT STEPS**



Analysis. Answers. Action.





## MINISTRY OF HEALTH LEADERSHIP AND ACTIONS



#### WORKING GROUP CO-CHAIRED BY EPI AND LAB

Define minimum critical lab data elements Map workflow Develop data access guidelines Develop data sharing agreements Review national privacy rules Develop data use policy

#### NATIONAL LABORATORY DEVELOP PLANS

Assess existing laboratory data systems Identify specimen collection sites and link with testing laboratory

Document specimen referral Develop implementation timeline

## DATA UTILIZATION

MOH and stakeholders utilize data for informing policy, updating laboratory testing strategy and other response measures

Expanding infrastructure and applying lessons learned to support other immediately notifiable diseases



# ACKNOWLEDGEMENTS

- National Public Health Laboratory, Kenya
- **INS Mozambique**
- **Centers for Disease Control and Prevention**

